# VARIANT 14" ROUND ABOVE COUNTER BASIN

Cat.No 5-501WH





Basin diameter: 14 H: 5"

\*Please do NOT drill hole without actual product.

#### **Interior Dimensions:**

Basin interior diameter: 13-5/8" Basin Depth: 3-1/2" Back of basin to center of drain: 7"

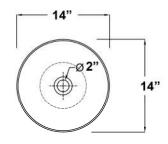
## **Features:**

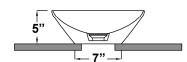
- ► Above counter basin
- ► Vitreous china for durability
- ► No overflow
- ► Drain not provided
- ► Can be used with grid drain #5601
- ► Rim: 1/4"

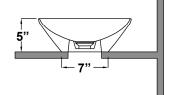
### Colors: WH White

## Compliance Certification

Meets or exceeds the following specifications: ASME A112.19.2 2018 and CSA B45.1-18 for ceramic plumbing fixtures.







Dimensions of fixture are nominal and may vary within the range of tolerances established by AMSE Standard A112.19.2.2018 Dimensions and specifications subject to change without notice.